

The modernized version of TECS has a Web-based look and feel using links, search tools, expandable menus and buttons for ease of navigation. From the homepage (Figure 1), you can access TECS functionality based on your user profile. Links are available to resources with valuable job-related and training information and to announcements that describe new system features and enhancements.

Use this guide to get familiar with the layout and content of the homepage. Figure 1 depicts a mock-up of the homepage currently under development. Modifications will continue to be made that reflect the evolving modernization of TECS.

After you become familiar with the layout, select the **Getting Started** link for navigation tips and key features of modernized TECS.

Note: The TECS Modernization initiative is scheduled for completion in 2016. During the transition process, legacy TECS refers to the current or mainframe version. In some documentation, the modernized version may also be referred to as TECS Portal or TECS Mod. TECS is the official name of the system.

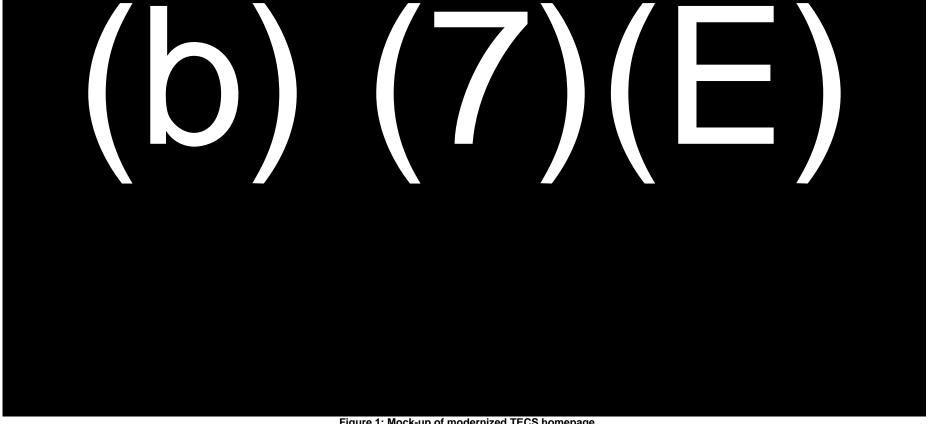


Figure 1: Mock-up of modernized TECS homepage

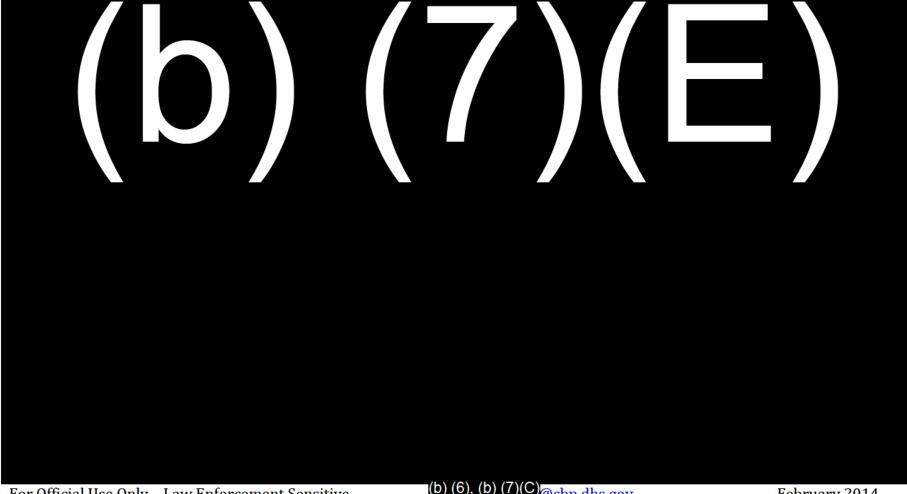


Screen and Field Help

Robust online help is available for every screen and field to provide immediate assistance when you are performing a task. Help messages can contain links to training materials, reference guides, and videos.



Full Online Help System





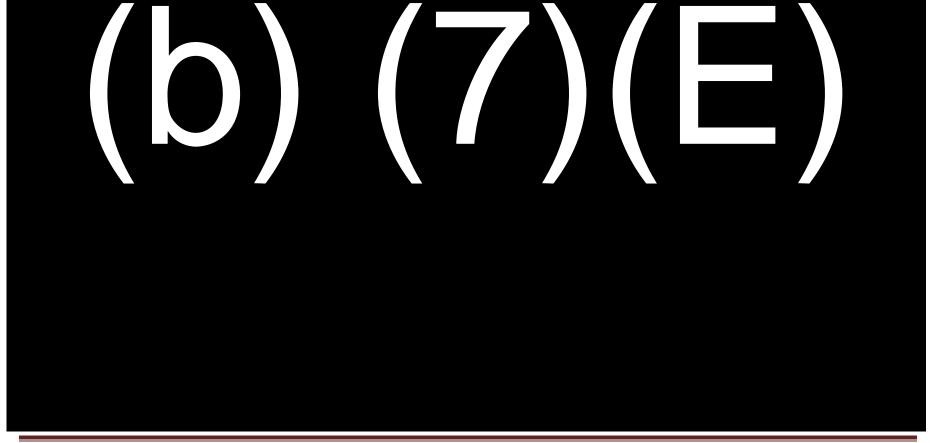


The modernized version of TECS has a Web-based look and feel using links, search tools, expandable menus and buttons for ease of navigation. From the homepage (Figure 1), you can access TECS functionality based on your user profile. Links are available to resources with valuable job-related and training information and to announcements that describe new system features and enhancements.

Use this guide to get familiar with the layout and content of the homepage. **Figure 1** depicts a mock-up of the homepage currently under development. Modifications will continue to be made that reflect the evolving modernization of TECS.

After you become familiar with the layout, select the **Getting Started** link for navigation tips and key features of modernized TECS.

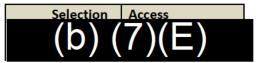
Note: The TECS Modernization initiative is scheduled for completion in 2016. During the transition process, legacy TECS refers to the current or mainframe version. In some documentation, the modernized version may also be referred to as TECS Portal or TECS Mod. TECS is the official name of the system.





Screen and Field Help

Robust online help is available for every screen and field to provide immediate assistance when you are performing a task. Help messages can contain links to training materials, reference guides, and videos.



Full Online Help System

